

About Us

We exist to elevate the everyday through our architectural drainage solutions. Whether it's a calming shower, an exciting rooftop bar or a relaxing backyard pool oasis, our drainage solutions provide function and beauty to elevate any space.

For us, elevating the everyday also means caring for our local community. Our nonprofit, Mission Belly Full, is committed to the fight against food insecurity and prepares over 500 meals a week in our onsite kitchen to support ten local organizations.


Our Brand


We pioneered linear drains in the USA over 15 years ago and we continue to innovate. Each one of our drainage solutions is developed by our engineering team with optimal performance and beautiful design in mind. The result is a product line with an unparalleled number of grate styles and finishes that are compatible with any type of installation for the ultimate flexibility of design. From our expert technology team to our responsive customer service team, we are committed to the success of every project.

Made in the USA

We source all our raw materials from US suppliers and manufacture all our products at our facility on Long Island, New York. Our commitment to being American made means limitless custom capabilities, fast turnaround times, and a personal approach to quality. Transparency and sustainability are the other anchors of our production philosophy, and we love giving factory tours.

NEW PRODUCTS





NEW Adhesion Linear Drains pages 6-7

NEW Specialty Finishes page 8




NEW Elevator Drains page 9



NEW Schluter®-KERDI Tile Drain page 16

FEATURED PRODUCTS



Linear Drains pages 10-14



Schluter®-KERDI Compatible Drains pages 16-17



Custom Programs page 15



Center Drains pages 18-19




NEW PRODUCTS






The Adhesion linear drain is inspired by the science of adhesion, where water droplets stick to a variety of surfaces to form unique patterns. To develop this abstract aquatic visual, the Gensler design team started by pouring water on a selection of luxurious surfaces to observe how the droplets moved and gathered. The modern pattern that evolved from this exploration has an even distribution of irregularity to create a look that's at once random and precise. While the connected dots are present throughout the pattern, the repeat is masked to prevent a tiling effect.



NEW PRODUCTS



From moody mattes to shiny polishes, Infinity Drain offers ten finishes to match warm and cool toned hardware alike. Our five standard finishes are a similar match for contemporary luxury fixture finishes.

All ten finishes are now available to order by the SKU.

Specialty Finishes:

(10 day lead time) Matte White, Gunmetal, Satin Champagne, Polished Gold and Polished Brass

Standard Finishes:

Satin Stainless, Polished Stainless, Oil Rubbed Bronze, Satin Bronze, and Matte Black



Prevents water from entering elevator shafts in the event of a fire or when the sprinkler system is triggered. It is typically positioned in front of the elevator door or elevator bank.

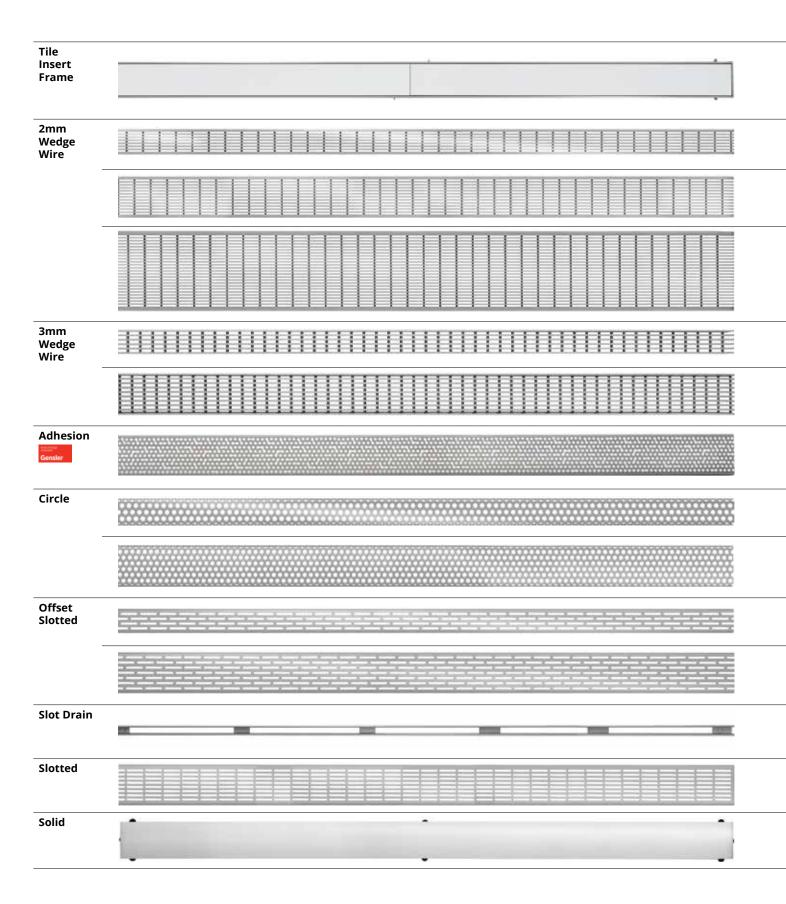
- Complies with SFFC Code, Section 511.1 for a 100 GPM flow rate
- Meets ADA and heel-proof requirements.
 IAPMO tested and certified to a 100 GPM flow rate
- Complies with California Building Code 3007.3 and 3008.3 and NYS Building Code 3007.3 and 3008.3

- Available in 36", 42" and 48" kits in Satin
 Stainless and Polished Stainless finishes
- Custom sizes available
- Elevator drain grates are removable for accessible cleaning and maintenance
- Tamper resistant fasteners and mounting anchors options available

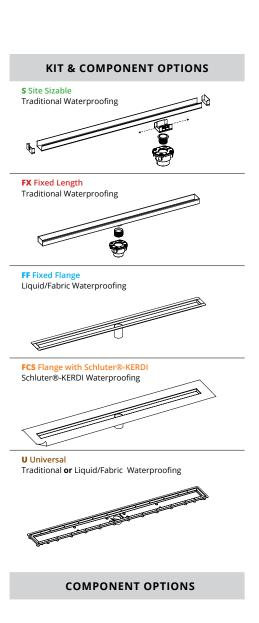




LINEAR DRAIN GRATE STYLES



S Site Sizable	FX Fixed Length	FF Fixed Flange	FCS Flange with Schluter®-KERDI	
Traditional Waterproofing		Liquid / Fabric Waterproofing		
S-TIF 65 S-LTIF 65 S-TIFAS 65 S-TIFAS 99 S-LTIFAS 65 S-LTIFAS 99	FXTIF 65 FXLTIF 65	FFTIF 65	FCSTIF 65	
S-LAG 38		FFAS 38	FCSAS 38	
S-LAG 65 S-AS 65 S-AS 99	FXAS 65	FFAS 65	FCSAS 65	
S-AG 100	FXAS 100	FFAS 100	FCSAS 100	
S-AG 38				
S-AG 65				
S-LGR 65 S-GRAS 65 S-GRAS 99	FXGR 65	FFGR 65	FCSGR 65	
S-DG 38				
S-DG 65				
S-LT 38				
S-LT 65				
		FFST	FCSST	
	FXIG 65	FFIG 65	FCSIG 65	
	FXSG 65	FFSG 65	FCSSG 65	



Additional Flanged Channel Options:

FCB Double Waterproofing Traditional and Liquid/Fabric Waterproofing

FCBS Double Waterproofing with Schluter®-KERDI Traditional and Liquid/Fabric Waterproofing

FCH Tapered Threaded Liquid/Fabric Waterproofing

Side Outlet Options:

FT Side Outlet Liquid/Fabric Waterproofing

FTS Side Outlet with Schluter®-KERDI Liquid/Fabric Waterproofing

OCH Side Outlet with Tapered Threaded Liquid/Fabric Waterproofing

TILE INSERT FRAME

S Site Sizable

S-TIF 65 S-LTIF 65 S-TIFAS 65 S-TIFAS 99 S-LTIFAS 99

FXTIF 65 FXLTIF 65

FFTIF 65

FCSTIF 65



WEDGE WIRE

S Site Sizable	FX Fixed Length	FF Fixed Flange	FCS Flange with Schluter®-KERDI
S-AG 38 S-LAG 38		FFAS 38	FCSAS 38
S-AG 65 S-LAG 65 S-AS 65 S-AS 99	FXAS 65	FFAS 65	FCSAS 65
S-AG 100	FXAS 100	FFAS 100	FCSAS 100



CIRCLE

S Site Sizable


S-DG 38 S-DG 65

SOLID

FXSG 65

FFSG 65

FCSSG 65



OFFSET SLOTTED

S Site Sizable

S-LT 38 S-LT 65

SLOTTED

FXIG 65

FFIG 65

FCSIG 65

FCS Flange with Schluter®-KERDI



UNIVERSAL INFINITY DRAIN®

SLOT DRAIN

U Universal

USQ UTIF

FF Fixed Flange

FFST

FCS Flange with Schluter®-KERDI

FCSST



CUSTOM STAINLESS STEEL SHOWER BASE

Infinity Drain's Custom Stainless Stainless Steel Shower Bases simplify shower installation and save time on the job-site. Backed by a lifetime waterproofing guarantee, each base is flood-tested in our Amityville, NY facility and comes primed ready to tile. Available with drain options in multiple finishes.





replacement and restoration



- · Lifetime guarantee against waterproofing failure
- 304L 16 Gauge Stainless Steel
- · Ability to install and flood test same day
- Ensures exact wall-to-wall and flush against the wall installation
- Available with curb or barrier free (curbless)
- · Drains are available in multiple styles and finishes

CUSTOM FABRICATION

If you can imagine it, we can manufacture it. Infinity Drain offers a variety of customized drainage solutions to your exact specification. Customize length, outlets, configuration, styles, and finishes. Please call or email quotes@infinitydrain.com for pricing and availability.



Next Day Custom

- · Purchase orders and sign offs received by 10am ET will ship the following business day
- · Completed custom form must accompany purchase order
- Straight configuration and custom lengths up to 96"
- · Grate Styles: Wedge Wire, Offset Slotted, Tile Insert Frame
- · Installation types: Fixed (FX), Fixed Flange (FF), Flanged with Schluter®-KERDI (FCS), and Double Waterproofing (FCB)
- · Custom outlet placement for multiple outlets
- · Finishes: Satin Stainless, Polished Stainless, Oil Rubbed Bronze, Satin Bronze and Matte Black



Standard Custom

- Purchase orders and sign offs received by 10am ET will ship within 15 business days
- · Completed custom form must accompany purchase order
- Straight configuration and custom lengths up to 96"
- · Any standard grate style options
- · Installation types: Fixed (FX), Fixed Flange (FF), Flanged with Schluter®-KERDI (FCS), and Double Waterproofing (FCB), Tapered Threaded (FCH), Side Outlet (FT), Side Outlet with Schluter®-KERDI (FTS), and Side Outlet Tapered Threaded (OCH)
- · Custom outlet placement for multiple outlets
- · Available in all ten finishes



Custom-Custom

- · Specialty installation options (Sink drain, Elevator drain, Threshold drain, Vinyl Clamp drain, etc.)
- · Any shape and configuration
- · Any installation type
- · Any outlet type
- · Any finish. Standard finishes and color match finish options available.
- Length up to 300"
- · For quotation, lead time, and drawings contact us at quotes@infinitydrain.com








Mitered 90°



Custom patterns



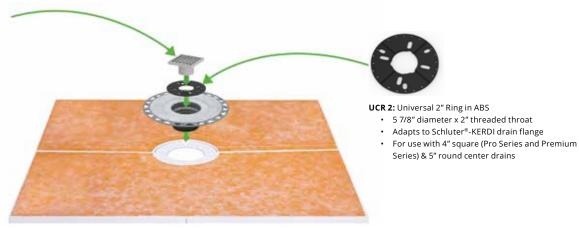
Custom colors (Royal Blue shown)



SCHLUTER®-KERDI COMPLIANT

Universal Ring (UCR 2) Adapts to Schluter®-KERDI Drain Flange. For use with Infinity Drain Center Drains

Infinity Drain 4" square & 5" round center drains thread into the UCR 2 in place of Schluter's height adjustment collar



4" x 4" Premium Center Drains

















5" Round Premium Center Drains













4" x 4" Center Drain Pro Series









Tile Drain with Schluter®-KERDI Waterproofing

Stainless steel tile drain with factory applied Schluter[®]-KERDI fabric Available in two heights (for use with 3/8" and 3/4" flooring material)





Center Drain with Schluter®-KERDI Waterproofing

Stainless Steel Square Bonded Flange with Schluter®-KERDI fabric and 2" No Hub Outlet

SCHLUTER®-KERDI COMPLIANT



FCS Series - Fixed Flange Linear Drain with Schluter®-KERDI Waterproofing

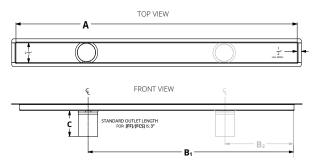
FCS Series linear drain kits are compatible with all grate styles and feature a pitched channel in a set length with a center outlet and factory applied Schluter®-KERDI fabric. These linear drains are compliant with the Schluter®-KERDI shower system warranty and backed by the Infinity Drain warranty.

Linear Drain with Schluter®-KERDI Waterproofing:





1/2" Flange with Schluter®-KERDI available for Next Day Custom Exactly Wall to Wall, Flush Against the Wall®



Next Day Custom Linear Drain with Schluter®-KERDI Waterproofing

CENTER DRAIN GRATE STYLES



CENTER DRAIN STYLES

Tile Drain Available in 4"x4" & 5"x5" 4"x4" & 5"x5" is also available in the Center Drain Pro Series		
Squares Available in 4"x4", 5"x5" & 5" Round 4"x4" & 5"x5" is also available in the Center Drain Pro Series		
Moor Available in 4"x4", 5"x5" & 5" Round		
Weave Available in 4"x4", 5"x5" & 5" Round		
Link Available in 4"x4", 5"x5" & 5" Round		
Lines Available in 4"x4", 5"x5" & 5" Round		
Wedge Wire Available in 4"x4", 5"x5" & 5" Round		
Criss Cross Available in 4"x4" & 5"x5"		
Solid Available in 4"x4" & 5"x5" - only in Center Drain Pro Series		
Slotted Available in 4"x4" & 5"x5" - only in Center Drain Pro Series		



145 Dixon Avenue, Amityville, New York 11701 Phone 516.767.6786 ~ Fax 516.740.3066 www.infinitydrain.com

LT026-01-24

