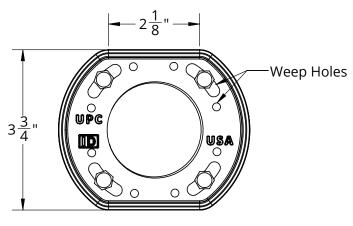



## Features:

- Cast Iron Clamp Down Drain
- 2" Throat
- 2" Tapered Threaded Outlet
- Compatible with:
  - All Site Sizable (S) models (except 99 Series)
  - All FX models (except 125 series)
  - All FCB models
  - All Center Drains (except TD & High Flow)



**TOP VIEW** 



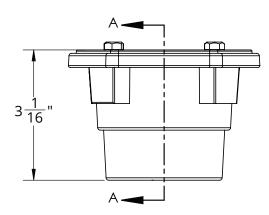
2"

NPS Thread

2"

FPT Thread

**SECTION A-A** 



## FRONTVIEW

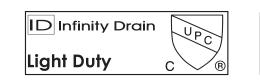


**Infinity Drain** 145 Dixon Avenue Amityville, NY 11701

Phone: 516.767.6786

www.infinitydrain.com

Fax: 516.740.3066



Weep Grooves through plate-

NOTE: Installer must verify all rough-in dimensions prior to installation and consult local and national codes. Conformity and compliance to local and national codes are the responsibility of the installer.

Dimensions are subject to manufacturers tolerance and change without notice. We can assume no responsibility for use of superceded or void data.